

UNIVERSITY OF CAMBRIDGE INTERNATIONAL EXAMINATIONS International General Certificate of Secondary Education

CANDIDATE NAME						
CENTRE NUMBER				CANDIDATE NUMBER		

CHEMISTRY 0620/62

Paper 6 Alternative to Practical

October/November 2013

1 hour

Candidates answer on the Question Paper.

No Additional Materials are required.

READ THESE INSTRUCTIONS FIRST

Write your Centre number, candidate number and name on all the work you hand in.

Write in dark blue or black pen.

You may use a pencil for any diagrams, graphs or rough working.

Do not use staples, paper clips, highlighters, glue or correction fluid.

DO NOT WRITE IN ANY BARCODES.

Answer all questions.

Electronic calculators may be used.

You may lose marks if you do not show your working or if you do not use appropriate units.

At the end of the examination, fasten all your work securely together.

The number of marks is given in brackets [] at the end of each question or part question.



1 Alkenes can be made by cracking long chain alkanes. A student used the apparatus below to demonstrate cracking.

For Examiner's Use

liquid a on miner		
(a)	Complete the box to show the apparatus used.	[1]
(b)	Indicate with an arrow where the alkenes are collected.	[1]
(c)	Suggest the purpose of the mineral wool.	
(d)	Why are small pieces of broken tile used?	[1]
		[1]
(e)	Describe a test to show that alkenes have been made.	
	test	
	result	[2]
		[Total: 6]

	3	
2	Substance \mathbf{M} is a mixture of four dyes. Three of the dyes have different solubilities propanone. The fourth dye is insoluble in propanone.	in
	(a) Name the process that could be used to separate these dyes.	
		[1]
	(b) Sketch on the right hand diagram the results you would expect if M was analysed shown.	as
	M base-line propanone	
	at the beginning at the end	[2]
	(c) Why is the base-line not drawn in ink?	

For Examiner's Use

[Total: 5]

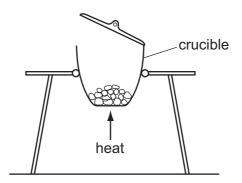
© UCLES 2013	0620/62/O/N/13	[Turn over
@ OOLLO 2013	0020/02/0/11/10	

.....[1]

(d) Why must the level of the propanone be below the base-line?

3 A student investigated the formation of calcium oxide by heating calcium in air, using the apparatus shown.

For Examiner's Use



She weighed an empty crucible and its lid. She then added some calcium to the crucible and reweighed it.

(a) Use the balance diagrams to record the masses in the table.

	balance diagram	mass/g
mass of crucible and lid	32	
mass of crucible, lid and calcium	32	

[1]

The student then heated the calcium in the crucible for ten minutes. The lid was raised occasionally using a pair of tongs. After ten minutes, the crucible was allowed to cool and reweighed. This procedure was repeated twice.

(b) Use the balance diagrams to complete the table of results.

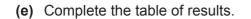
time/min	10	20	30	
balance diagram	32	33	33	
mass of crucible, lid and calcium oxide/g				

[2]

(c)	Why was the lid of the crucible raised occasionally?
	[1]
(d)	Explain why the crucible was heated three times.
	ro1

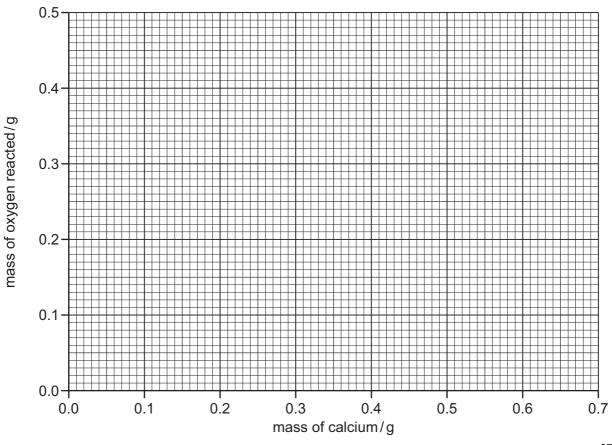
The table shows the results of experiments using different masses of calcium.

experiment	mass of calcium/g	mass of calcium oxide/g	mass of oxygen reacted/g
1	0.12	0.20	0.08
2	0.20	0.32	0.12
3	0.30	0.49	0.19
4	0.40	0.61	
5	0.44	0.72	
6	0.48	0.79	
7	0.56	0.92	



[1]

(f) Plot the results on the grid and draw a straight line graph.



(g)	Which result is inaccurate?	For Examiner's Use
	[1]	
(h)	Use your graph to work out the mass of calcium oxide formed when 0.7 g of calcium is heated in air. Show clearly on the grid how you used your graph.	
	[3]	
	[Total: 16]	

For

4 A student investigated what happened when dilute hydrochloric acid and aqueous copper(II) sulfate solution reacted with different metals.

For Examiner's Use

Five experiments were carried out.

(a) Experiment 1

Using a measuring cylinder 10 cm³ of dilute hydrochloric acid was poured into a boiling tube. The temperature of the solution was measured.

1g of zinc powder was added to the boiling tube and the mixture stirred with the thermometer. The maximum temperature of the mixture was measured.

(b) Experiment 2

Experiment 1 was repeated using 1g of iron powder instead of zinc. The initial and maximum temperatures were measured.

(c) Experiment 3

Experiment 1 was repeated using 1g of magnesium powder instead of zinc. The initial and maximum temperatures were measured.

Use the thermometer diagrams to record the temperatures in the table. Complete the table.

experiment	thermometer diagram	initial temperature/°C	thermometer diagram	maximum temperature/°C	temperature rise/°C
1	30 -25 -20		30 -25 -20		
2	-30 -25 -20		25 -20		
3	30 -25 -20		- 80 - 75 - 70		

[3]

(d) Experiment 4

Using a measuring cylinder, 10 cm³ of aqueous copper sulfate was poured into a boiling tube. The temperature of the solution was measured.

1 g of magnesium powder was added to the boiling tube and the mixture stirred with the thermometer.

The gas was tested with a lighted splint and a loud pop was observed. The maximum temperature of the mixture was measured.

(e) Experiment 5

For Examiner's Use


Experiment 4 was repeated using 1 g of iron powder instead of magnesium. A red-brown solid was formed.

Use the thermometer diagrams to record the temperatures in the table. Complete the table.

experiment	thermometer diagram	initial temperature/°C	thermometer diagram	maximum temperature/°C	temperature rise/°C
4	15 10		50 45 40		
5	30 -25 -20		30 -25 -20		

[3]

(f) Draw a labelled bar chart for the results of Experiments 1, 2, 3, 4 and 5 on the grid below.



temperature rise/°C

[5]

Use	the	results and observations to answer the following questions.
(g)	(i)	Which Experiment produced the largest temperature rise?
	(ii)	Suggest why this Experiment produced the largest temperature rise. [1]
(h)	Nar	ne the gas given off in Experiment 4[1]
(i)	(i)	Identify the red-brown solid formed in Experiment 5[1]
	(ii)	What type of chemical reaction occurs when iron reacts with aqueous copper(II) sulfate in Experiment 5?
		[1]
(j)		dict the effect on the temperature change if 1g of magnesium ribbon was used in eriment 3. Explain your answer.
	effe	ct
	exp	lanation
		[2]
(k)	Sug	gest why potassium was not used as one of the metals in these experiments.
		[Total: 19]
		[10tal. 10]

Two different liquids, A and B, were analysed.
 A was an aqueous solution of ethanoic acid and B was a pure liquid.
 The tests on the liquids and some of the observations are in the following table.
 Complete the observations in the table.

tests	observations
tests on liquid A	
Liquid A was divided into three equal portions in separate test-tubes.	
(a) Colour and smell of liquid A.	[1]
The liquid was added to Universal Indicator.	colour changed from green to
(b) A piece of magnesium ribbon was added to the second portion of liquid A . The gas given off was tested with a splint.	[3]
(c) Calcium carbonate was added to the third portion of liquid A.	[1]

For Examiner's Use

	tests	observations
test	s on liquid B	
(d)	Dilute sulfuric acid was added to liquid B followed by aqueous potassium manganate(VII). The mixture was heated.	changed colour from purple to colourless
(e)	Liquid B was poured onto a dry watch glass. The surface of the liquid was touched with a lighted splint.	liquid burned with a yellow/blue flame
((f) What conclusions can you draw about li	quid B ?
		[2]

6

Hair bleach

For Examiner's Use

A solution of hydrogen peroxide can be used to bleach hair. Hairdressers buy '20 volume' hydrogen peroxide. One volume of this solution breaks down to form 20 volumes of oxygen. For example 10 cm³ of 20 volume hydrogen peroxide will break down to produce 200 cm³ of oxygen.

Old solutions of hydrogen peroxide will produce less oxygen than expected.

Plan an experiment to find out which of two solutions of hydrogen peroxide, ${\bf H}$ and ${\bf J}$, is new and which is old. You are provided with common laboratory apparatus and the catalyst manganese(IV) oxide which speeds up the break down of hydrogen peroxide.
[5]
[Total: 5]

Permission to reproduce items where third-party owned material protected by copyright is included has been sought and cleared where possible. Every reasonable effort has been made by the publisher (UCLES) to trace copyright holders, but if any items requiring clearance have unwittingly been included the publisher will be pleased to make amends at the earliest possible opportunity.

University of Cambridge International Examinations is part of the Cambridge Assessment Group. Cambridge Assessment is the brand name of University of Cambridge Local Examinations Syndicate (UCLES), which is itself a department of the University of Cambridge.